


## All Koi Lovers Are Invited to our 2013 **Koi Auction and Used Equipment** Saturday June 1 – 10 am - 2 pm













#### THE OVAL POND

Mac McClain, 2013 IKS President



e were fortunate enough to have our April meeting hosted by Ed and Linda Kushner, who were great hosts. The Kushner's pond is absolutely beautiful, accented by two waterfalls, great looking koi, a catfish, and a red slider turtle. Their custom-made aluminum patio cover above the pond not only keeps the area nice and cool,

but helps protect the koi from flying predators. Nearly 50 club members turned out for the meeting.

O ur speakers, board members Ed Kushner and Rey Quirong, gave a very informative talk on koi predators and what to do to keep them from using your pond as a buffet line. Board member Rob Fales gave a fantastic talk on Doitsu Koi that was well received by the membership.

briefly discussed the Inland Koi Society Scholarship which is awarded to members who are students and are involved in some type of training related to animals.

oi of the Year, and the Koi Person of the Year were selected through our voting process. I'm very happy to announce that Ed and Linda Kushner were selected as the Koi Persons of the Year, and Mariano & Cathy Palpallatoc's Kohaku won Koi of the Year. A big congratulations goes out to the five of them.

J ack Marrin stepped up in the absence of Nick Milfeld and gave an eloquent talk on the upcoming Koi Auction and Equipment Sale. Jack will also continue to spread that eloquence as our auctioneer at the auction. This is something you don't want to miss!

**Thought of the month:** *Happiness is having a large, loving, caring, close-knit family in another city.*"- George Burns

#### MAC McClain IKS President

*~IKS Library & Video Tapes* Just go to our web-site <u>http://www.inlandkoisociety.org</u> and check on Resources. A menu will come down with two choices; "IKS Li-

brary" is the link you want to choose. You can reserve any book or video from the on-line Library just by contacting Rey Quirong at (951) 660-1475 and he will bring your selection to the meeting. Members may check out one item at a time.



#### Board of Inside Directors This Issue

<u>President:</u> Mac McClain (909) 225-2346	Oval Pond Board Members
MacMcClain@inlandkoisociety.org <u>Vice President</u> : Rey QUIRONG	•Help Line •Library
(951) 660-1475 ReyQuirong@inlandkoisociety.org	Auction Info Directions & Maps
<u>Secretary:</u> Peggy Milfeld (951) 780-7395 PeggyMilfeld@inlandkoisociety.or	•Equipment Sale 4
<u>TREASURER:</u> SANDY HANSON (951) 682-3107 SandyHanson@inlandkoisociety.org	•April Meeting 5 Report—Kushners'
<u>Newsletter Editor</u> : Pete Miles (760) 705-5800 PeteMiles@inlandkoisociety.org	• L and E Integrated 6 Services • KrakTronix Technical Services
<u>DIRECTOR</u> : BOB HENRY (909) 783-2373 bigoldgiantbob@inlandkoisociety.or	<ul><li>Printing Connection</li><li>Harrison's Koi Farm</li></ul>
<u>DIRECTOR:</u> DENNIS LYNAUGH (951) 780-0123 DennisLynaugh@inlandkoisociety.org	How I Got Started in Koi - Spike Cover
<u>DIRECTOR</u> : ED KUSHNER (951) 520-0092 edkushner@inlandkoisociety.org	Hai Feng / 8 Aqua Delite
<u>Director</u> : Mark Krakower (951) 371-2223 MarkKrakower@inlandkoisociety.o	• Koi of the Year 9 • How to Select a Kohaku koi
<u>Director</u> : Randy McGarvey (909) 534-5776 xusmc@inlandkoisociety.org	Koi People of the Year Inland Koi
DIRECTOR: ROB FALES (951) 279-0181 Rob_fales@inlandkoisociety.org	AKCA Wet Lab in Hawaii Temecula Valley Balloon & Wine
<u>DIRECTOR</u> : TOM WRIGHT (951) 990-5479	Festival. • Coming Events
TomWright@inlandkoisociety.org	•Auction Flyer 12
- HELP LINE INFORMATION:	REFERENCES       JACK MARRIN     (909) 792-3603
	Гом Wright (951) 637-5479
	Rey Quirong (951) 660-1475
	Rey Quirong (951) 660-1475
	REY QUIRONG (951) 660-1475 REY QUIRONG (951) 660-1475
	Pete Miles (760) 705-5800
	MAC MCCLAIN (909) 225-2346
ANCA NEI NESEIVIAITVE, I	(907) 223-2340

#### Koi and Equipment Auction June 1st. *Milfelds' Nursery—Riverside*

his article is from Jack Marrin regarding the Koi

Auction coming up on June 1, 2013. Many of the koi that will be sold at auction will be 10 to 20 inches long and this year they are really beautiful fish. Depending on availability, a number of smaller fish may also be sold in lots



"Sold! A beautiful Kohaku to #108 for \$75."

of 2 to 5 for one price. There will be every variety of koi under the sun, including Kohaku, Showa, Sanke, Doitsu, Ogon, Becko, Utsuri, Matsuba and maybe even a Kujaku.

A ll Koi will be inspected for health externally before they are sold. The fish that have been on display at club member Ed Kushner's home are quite large and the fish sold at the IKS auction are always a bargain compared to store retail prices. In the past, lots of the small pond fish have gone for \$25 - \$50, the bigger fish can go from \$50- \$200 a lot, all very much less than the typical selling price. In fact, fish retailing for up to \$500 can go at the auction for \$100. Fish that

would normally sell for \$200 are often purchased for \$50. The auction usually has one or two show-quality koi which can sell at auction for up to \$400, well below their retail value.

When Jack was asked about where these auction fish come from, he replied that most come from the Inland Koi Society's Koi Rescue program. These fish were not taken from homes where they were neglected or abandoned, but rather they came from the well-kept koi ponds of people who decided to close down their ponds. Often this was because they were moving or they had retired from the hobby and wanted their koi pets to go to a better home where they could be well cared for. So in reality, many of these koi are quality fish that just need a new home.

he club houses them at Ed and Linda Kushner's home in a dedicated 5000-gallon doughboy pool with its own filtration system and this essentially acts as a very large quarantine tank. The fish are checked daily and are fed a good quality koi food. Members who came to the Kushner's home for our April club meeting can attest to the beauty and quality of these koi. It's important to know that many of the koi that will be sold at this year's auction have not come from a thinning out process, where the less pretty koi are just gotten rid of.

n addition to the Koi Rescue fish, members of the club donate koi for sale. Often the owners have overstocked their pond, or have too many of the same variety and are looking to buy something different. Since they have to move a few koi out of the pond to make room for the new (following the "do not overstock" rule), these "family pets" need to go to good homes, namely their fellow club members' or people new to the koi hobby who are looking for an extreme-

ly good value on a well-kept fish. IKS club members have owner-maintained ponds and typically buy higher quality koi because that's what they're used to having in their ponds as serious koi keepers. Anyone who buys one of the members' fish at our auction typically gets one heck of a deal on a quality koi.

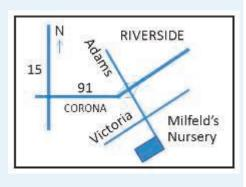
S umming it up... the auction will provide an opportunity to buy some good quality fish at some really great prices and is an ideal place for peo-

ple starting a koi pond to pick up a well-balanced selection of koi to accent their pond. Anyone considering the koi hobby and who wants to buy several fish to start their pond won't want to miss this opportunity on Saturday, June 1, 9:00 AM at Milfelds' Nursery on Adams Street in Riverside.

#### Directions:

- Take 91 Fwy. to the Adams Street exit in Riverside. Go south one mile on Adams.
- The site is 1/2 block past Victoria Ave.
- Look for the IKS signs to guide you.

MILFELDS' **N**URSERY 2550 Adams Street, Riverside 92504





**IKS Koi Auction** 

#### Used and New Equipment for Sale

IKS Auction Sat June 1, 2013



and use the W. Lim settlement vortex chamber.

#### Why is the equipment sold at the IKS auction a good deal?

Club members, koi supply dealers and some of our vendors bring all types of pond equipment to the Inland Koi Society's auction to be sold. Oftentimes this is equipment that members are replacing because they have decided to upgrade their filtration system, or they bought something they just couldn't use. A vendor or even a manufacturer might introduce a newer model of some equipment and, in order to support our club, they donate "last year's model" or a demo.

In some cases, it could even be an item that is refurbished and has been professionally repaired so it can continue to be used for a long time.

Either way, the prices are way less than new retail prices and your purchase of this equipment goes a long way toward supporting our club and its many

projects and activities. The picture below shows what types of equipment have been offered in the past, plus you'll get good free advice on the installation and set up of what you purchase. Sometimes the donor of the equipment will be around to give you a bit of its history and how they used it. As an example, in the past, a barely used Ultima 10,000 filter, selling new for \$1700, was sold for \$500. There were several W. Lim settlement chambers (for pre-filtration) sold for a few hundred dollars each. Pumps and UV lights costing \$400 -\$500 new have sold for less that half that. It definitely will be worth your time to check out the dozens of items and purchase something for your present pond or even for future use as you decide to upgrade or start a pond.  $\sim Bob Walters$  (of Two Koi Guys, a club member, equipment seller and advisor at the auction)



#### APRIL GENERAL MEETING

#### Hosted by the Kushners~ Corona

d and Linda Kushner hosted 53 members and guests at our \_\_\_\_ April meeting in Corona. President Mac McClain opened the meeting right on time, announcing first that anyone having fish for the Koi Auction should see Ed Kushner, and second that any outstanding applications for the \$500 IKS Scholarship should go to Sandy Hanson.

efore we ate, Mac noted that the day's agenda included select-D ing Koi and Koi Person of the Year, reminding us that he expected those making nominations to stand before the group to tell what the nominee has done for the club and how he or she has stood out in their contributions to the club over the past year. He cautioned us, please, to forewarn our nominees of our intentions to avoid any embarrassing surprises. Koi of the Year competition is based on photos submitted by members, and Mac was surprised and disappointed that as of that moment there'd only been one koi photo submitted

nce lunch was finished, Mac asked for nominations for Koi Person of the Year. Rey Quirong, our VP, stood and spoke emotionally about one who has been a member since 2004, started doing Koi Rescue before 2008, and has already collected over 50 koi this year towards our Koi Auction, which generates the funds that allow our club to operate. After the rescues, this man houses and maintains the koi at his home until they find new owners. Ray said he believes this man deserves recognition for doing all this and named Ed Kushner as his nominee. Ed humbly accepted Rey's nomination so there was no embarrassing moment here. Francine Hoffman then nominated Erika Henry, recognizing her dedication to the club and constant working behind the scenes: she sets things up for meetings and helps close them down, and works in the kitchen to make sure our lunches flow smoothly. The entire group applauded both nominees.

he voting was done later in the meeting, and when the ballots were counted, Ed Kushner was named Koi Person of the Year for 2013. With no competition, it was a unanimous decision for Koi of the Year; the honor went to Mariano and Cathy Palpallatoc's beautiful Kohaku, the Novice Champion for Kohaku 24"-28" at the 2013 KCSD Koi Show.

d and Linda Kushner welcomed everyone to their home and encouraged all to inspect the rescue fish in the quarantine pool in the front yard and in his Q-tank on the far side of the house; between the two there are about 60 koi for the Auction on June 1. Anyone who took the time to look at these fish would be impressed by the size



and quality of fish that will be available – and at bargain prices, no less! Also available for adoption are a couple of red slider turtles which were acquired as part of a rescue effort. Ed went on to describe his pond as a work-in-progress and summarized many of the details mentioned in the April newsletter. He did emphasize the cost-saving measures he's employed that cut his electric bills drastically. He and Linda received an enthusiastic round of applause and thank you's from the members for being able to share their beautiful garden surroundings.

ext Rey joined Ed to start a discussion of three types of predators: land, air and water. The most common land predator is

the raccoon, although there can be fox, otter, or even bear, depending on where you live in our country. Air predators consist mainly of the Blue Heron. Water predators include parasites and bacteria which can harm or even kill the koi. Ed told us about the steps he's taken to protect his yard. Since the property backs up to the Cleveland National Forest and wildlife is abundant there, animals can easily climb over or even through the bars of Ed's wrought iron fence. The first line of defense against pond predators is proper pond design. If your pond is deeper and has steep sides and places for the koi to hide, you may avoid many of the problems, but in his case that wasn't so. Ed has a lot of shallow and unprotected areas where the Koi are easily accessible to predators.

n the pond's first year, the Blue Herons would fly over from the nearby golf course and stop at Ed's place for a meal! He tried a few deterrents: a statue, which seemed to attract rather than repel them, and scarecrows (Rain Bird<sup>®</sup>-like sprinklers with motion detectors designed to spray water at anything in their path) that merely attacked the dogs as they walked around the pond. The last and most effective step was to build a pergola (a shade structure) completely covering the pond and masking it from the herons' overhead view. Not being able to see the koi, they won't swoop down and clean out the pond as they had previously. Herons also need open space and distance to land and take off, like an airplane; they don't dive in like a hawk or kingfisher.

he raccoons kept coming in through the fence, so Ed put galvanized screening. He didn't expect the raccoons to be so persistent: they soon climbed over the fence! The final step was to install an electrical barrier to give them a non-lethal shock when they try to climb the fence. The nice thing about how Ed set this up is that it's almost invisible to the naked eye, but it is very effective in keeping predators out - and the dogs in!

) ob Fales then talked about *Doitsu*, a sub category of Japanese koi known for its scaleless appearance. Rob has two --



'Shamu' is a Kumonryu, and 'Skip' is an Ogon -- and Ed has a couple. The Japanese bred their scaled koi with German black carp (a meatier body type selectively bred to have few or no scales to aid in processing them as food) and the result was a fast-growing, bulky koi that matured quickly and provided a good food source. They are strong but do not live to the old age of the typical 'Wagoi' (meaning Japanese Koi scale arrangement).

ack Marrin, our auctioneer extraordinaire, spoke about our coming Koi Auction on June 1st at Milfelds' Nursery. Equipment to be sold needs to be brought in late Friday afternoon, May 31<sup>st.</sup> Anyone bringing Koi to be auctioned should deliver them



around 9:00 am Saturday morning or late Friday afternoon.

he Auction will begin at 10:00 am; Bidder paddles will cost \$5.00 and include a lunch and beverage. Jack expects to have fun as the auctioneer and invited everyone to show up and enjoy themselves, and buy a few koi! And we were reminded that there will not be a regular meeting the end of May because of the Auction on June 1, but there will be a regular meeting in June. Mac concluded the meeting by asking Rob to conduct the raffle and there were plenty of prizes to be won. Pete Miles, editor



#### How I got started in the Koi Hobby

#### By Spike Cover

A lot of people start early with tropical fish before they move on to koi. In my case, it was at three years old with goldfish in a washtub. In my preteens, I moved on to guppies in jars and a bluegill in a barrel. By the time I was in my teens, I was an old pro with fish and kept my tropical freshwater fish in real aquariums. In adulthood, I needed more and more freshwater tropical fish in



bigger aquariums. Anybody who has ever had an aquarium and tropical fish knows what I'm talking about — always bigger and better, then even bigger and much, much better. **Regarding koi**, about 30 years ago I met a guy in Costa Mesa who had a koi pond and I bought a book from him by Takehiko Tamaki, with a forward by the Japanese patriarch of koi, Takeo Kuroki. After I studied the book, I thought about it for a while and when my kids were in



their teens, I started digging a pond in my backyard with a shovel. I put down a liner and on the Fourth of July in about 1985, a friend came over and we mixed and poured some concrete and set some block. The empty pond sat there for several years, collecting rain water. I put some mosquito fish in there for obvious reasons (it had become a swamp) — then a water lily, a few

goldfish, pollywogs and eventually a couple of cheap little koi.

At that time, I was working for a company that packed up and moved back east. I stayed in California and eventually became an entrepreneur. This took all my time so the koi pond had to wait. I finally became successful and had the resources to finish the pond, so I hired a company to build a stream on my hill and complete the pond. My pond is a 3000-gallon system with a prefilter, two 300-gallon upflow rock, gravel & sand filters, two <sup>1</sup>/<sub>4</sub>-hp Lim pumps, and a 50K BTU natural gas heater. Next came the landscaping. I put koi into the pond and they got sick. I thought this is no fun! So I started to research how to keep koi healthy. There weren't many people around at the time who knew how to keep fish healthy so I had to do a lot of self-study to find the answers I was looking for. That's what put me on the road to studying koi health. I met Burt Ballou and from that got involved in the AKCA.

*They discovered I had an interest* and a background in engineering and science and we finally agreed that what this hobby needed was a program to help people interested in taking proper care of their koi's health.

The goal was to set up program that would be accepted

as solid and get everybody on the same page as to how to take care of their koi and treat them when they have an illness or injury. In 1999 I became the head of AKCA's scientific committee and, because of my persistence, they approved my program and funded it as the KHA (Koi Health Adviser) program.

*From 2000 to 2008,* I served as the program director, course writer and instructor (for anatomy, physiology, KHA/Hobbyist Interface, Labs and KHV). From 2005 to

2009, I was also the director of the AKCA's Project KHV-Koi Herpes Virus. *I enjoy being a speaker* or presenter at AKCA Seminars and club meetings and even participated as a presenter at a veterinary seminar on Koi health. Topics on which I have made presentations include: Basic Things You Can Do to Become a Better Koi Keeper; Pond Retrofits; Koi Herpes Virus (KHV); Quarantine Tanks; Biosecurity; Water Quality Issues and Testing; the Importance of Water Changes; Koi Organisation International; the Best Health Practices (BHP) Program; and Examination, Anesthesia and Treatment.



Spike's trash can Quarantine tank

In 2009 I became associated with a group that later be-

came Koi Organisation International (K.O.I.). I helped develop their training materials and am currently a Certified Koi Keep-

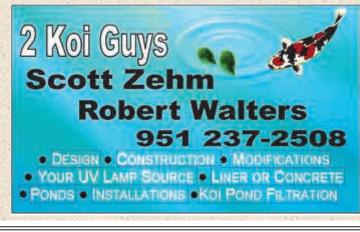


er, an instructor, and serve on their Board of Directors. website: http://www.koiorganisationinternational.org/

*I've conducted experiments* on koi and koi filters, and I have been a member of several koi clubs; you might say I am an incurable "fish geek."

And finally, I believe people participate in hobbies for enjoyment. So let's get on with the business of having fun. Keeping our fish healthy certainly leads to more fun. And besides, a healthy fish is always better looking!

Tell us your story! Contact PeteMiles@inlandkoisociety.org



### A FENG KOLFOOD Aqua Delight Freeze Dried Shrimp-Silkworm PROFESSIONAL QUALITY KOLFOOD NOES NOT CLOUD WATER EASY DIGESTION IMMUNE SUBSTANCE ADDED COLOR ENHANCING NUMERATION SO 9901:2000 REGISTERED (UKAS,ANAB) YOUR OUALITY ASSURANCE

Aqua Delite<sup>®</sup>

FREEZE DRIED SHRIMPS & FREEZE DRIED SILKWORM PUPAE



. HIGH IN PROTEIN AND NATURAL NUTRIENTS . GOOD SUBSTITUTE FOR LIVE AND FROZEN FOOD . FOR FRESH OR SALT WATER FISH



DISTRIBUTED BY: UP RIGHT TRADING CORP. TEL: 626-579-0578 TOLL FREE: 877-424-3364 E-MAIL: sales@uprighttrading.com . HIGH IN PROTEIN FOR RAPID GROWTH . BETTER SLIME PROTECTION . HELPS TO RESIST BACTERIA AND PARASITES

© 2012 Up Right Trading Corp. All Right Reserved.

#### Koi of the year Mariano and Cathy's KOHAKU

Selecting a Kohaku / By A. Lembke

**OF THE YEAR 201** 

Mariano and Cathy Palpallatoc's beautiful Kohaku, also the Novice Champion for Kohaku 24"-28" at the 2013 KCSD Koi Show, won the IKS Koi of the Year and the photo has been submitted to the AKCA for

judging at the national level.



The entire club wishes you success

Mariano and Cathy's Awards won at the Koi Club of San Diego Show

- First Place Hikari Moyo 24"- 28",
- Best Novice Mature, WWKC Friendship
- ♦ First Place Taisho Sanke 16"- 20"
- ◆ First Place Showa Sanke 16"- 20"
- Second Place Showa Sanke 20"- 24",
- Second Place Tancho 20"- 24", North-West Koi Friendship

**SELECTING A KOHAKU** by Dr. Art Lembke, Maryland

. . . . . . . . .

AKCA and ZNA Certified Judge & Member of the AKCA Judging Committee When looking at a large batch of kohaku, perhaps

hundreds at a time, the first thing to look for is a white tip at the front and back of the fish. It is very important to have the red on the head of a Kohaku only go down about as far as the nostrils. Do not choose a Kohaku that has red all the way down to the mouth. The head must have red on it. Do not choose a Kohaku with an all white head. Kuchibeni (red on the lips) is allowed if the spot is small and the rest of the red on the head only comes down to the forehead. Red over the eyes of the koi used to be a demerit, but in recent years the red is allowed to cover one eye but never both eyes.

**The head is generally** one of the most important parts in a young koi. Once you have found several koi with acceptable head patterns, look at the rest of the body. As I mentioned earlier, look to see if there is a white patch right before the tail. It is preferable to have this white area by the tail, but if the rest of the koi has positive characteristics, this is not as important as the head.

**On the body,** look for red that is balanced side to side and covers about 70 to 80% of the body. This is so that as the koi grows, and the white spreads faster than the red, there is still adequate red on the body. It is preferable to have the red on the body be either in a zigzag pattern (inazuma), or a 3 or 4 step pattern having white creeping up the sides in several areas. These are signs that the red will break up to form steps. If the red is in a straight pattern with no signs of breaking, the pattern will look boring as the koi grows.

**Look for a koi that has broad shoulders** and relatively large pectoral fins. This generally indicates a koi that will grow large and compete well in shows.

When buying young Kohaku, do not worry too much about the color. The white should preferably be snow white, but may be pink if it was fed color-enhancing food before shipping. Avoid koi with a dirty grayish-white. The red may be bright red or orange-red. Many kohakus that are orangered when young will turn a beautiful red as they grow. Next, make sure there are no black or red spots on any of the fins. Red on the pectoral fins, which is tucked in very close to the body, is okay. Also, make sure there are no black marks on the body. All red areas on the body should be in sizeable patches, not in single scale areas (i.e. small red spots). The Kohaku should have white eyes, not blue.

**Last but not least,** put the koi in a show tub and check for any body defects and any signs of disease. If these exist, do not buy the koi no matter how nice it looks.  $\Box$ 

Kohaku: A whiteskinned koi, having large red marks on the top. The name means "red and white;" The Kohaku koi was the first patterned vari-



Tom Wright's Kohaku was selected as the Inland Koi Society's Koi of The Year in 2011 and for 2013 Mariano and Cathy Palpallatoc's Kohaku won the honor.

ety to be established in Japan in the 19th century.

KOI PERSON OF THE YEAR - Ed Kushner *Inland Koi—Quality Japanese Koi* 

# KOI PEOPLE OF THE YEAR 2013

Koi Person(s) of the Year is an honor given in recognition of someone who has made a significant contribution to koi keeping or to their club during the past year. We are pleased to honor Ed and Linda Kushner for 2013.

Ed Kushner has been a member of the Inland Koi Society since 2004. He started doing Koi Rescue before 2008 with other club members, but a couple of years ago he took charge and coordinates the club's efforts. Using his own car and time, he "jumps in" and gets down and dirty with the koi often entering the pea soup green environment to find and extract them. Ed has already collected over 50 koi this year towards our Koi Auction, which generates the funds that allow our club to operate. Linda became enchanted with koi and in her more-than-five years with Ed, both share an excitement learning about the *living jewels*.

For the last couple of years, Ed has maintained a 15-foot diameter above-ground pool as a primary holding tank and a 1400-gallon quarantine tank for koi taken from several members' ponds that had to be closed down.

Ed was also Vice President of our club. After the rescues, this man and wife house and maintain the koi at their home until they find new owners. Ray believed both deserved recognition for doing all of this and named Ed Kushner and his wife Linda as his nominees. Obviously, our votes as club members made this a unanimous choice!



## Quality Japanese Koi & Pond Supply

Importers of high quality Japanese koi. Complete line of koi & pond supplies.

Our <u>new</u> May shipment of Koi from Japan is ready for

**reserve! You'll want to** visit our website display and see them in our store.

#### INLAND KOI

10000 Indiana Ave., Ste. #7 Riverside CA 92503 (951) 352-5128 Look for us on the south side of Indiana Ave., between Tyler and Harrison

Store Hourse Mon-Sat 1000-500 Sun 10:00-4:00

10 MAY 2013 / ISSUE 202

Phone: (951) 352-5128 mail: inlandkoi@inlandkoi.com

AT A REASONABLE PRICE!

THE BEST QUALITY

DAMESC



THE INLAND KOI CONNECTION 1



INLAND KOI SOCIETY 5198 ARLINGTON AVE., #146 RIVERSIDE, CA 92504

Return Service Requested

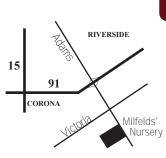




One of several holding tanks. Over 200 koi were sold at the last IKS auction!







IKS Sponsors:



Greetings, Koi Friends! **No Pond Tour this year; it's your opportunity** to buy koi and equipment.



Koi of every size and color at affordable prices. Used Equipment Sale

Saturday, June 1, 2013 **at Milfelds' Nursery** 2550 Adams Street, Riverside 92504 (One mile south of the 91 Freeway)

Registration & Viewing 9-10 am Equipment Sale 9:30 am-2 pm Koi Auction 10 am-2 pm

Fish or equipment to sell? Questions? Contact Nick ~ (951) 780-7395 NickMilfeld@inlandkoisociety.org

Visit our website: www.inlandkoisociety.org